Demographic, social, and economic characteristics among the disabled and non-disabled elderly in Puerto Rico, 2007

Vivianna Margarita De Jesús Monge, M.Sc.

University of Puerto Rico University of Salamanca, Spain

Introduction


- Puerto Rico's disabled older population, specifically the differences between the disabled and non-disabled elderly.
- Having a disability and being an elder could place them in a greater risk of living in more difficult conditions, compared to the elderly without a disability.

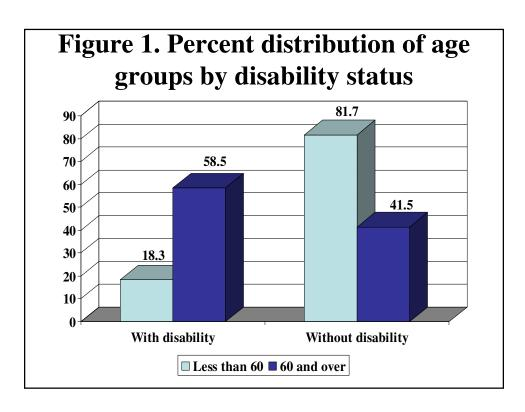
Objectives

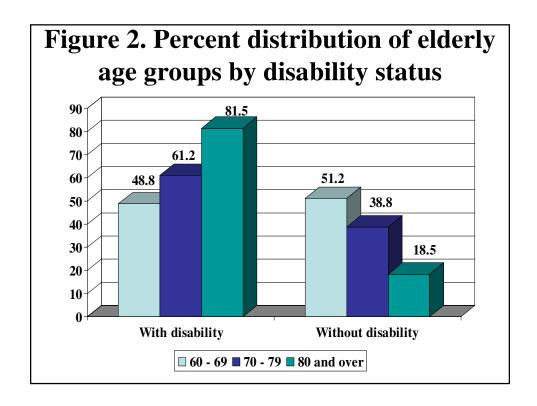
- © Compare the demographic, social, and economic characteristics of the disabled and non-disabled elderly.
- Describe the relationship between older age groups (60-69, 70-79, 80 and over) and different types of disability.

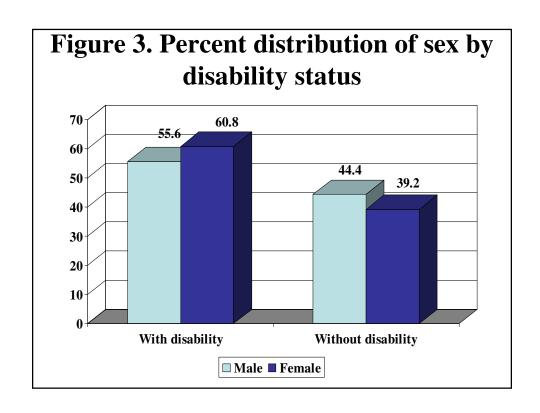
Methodology

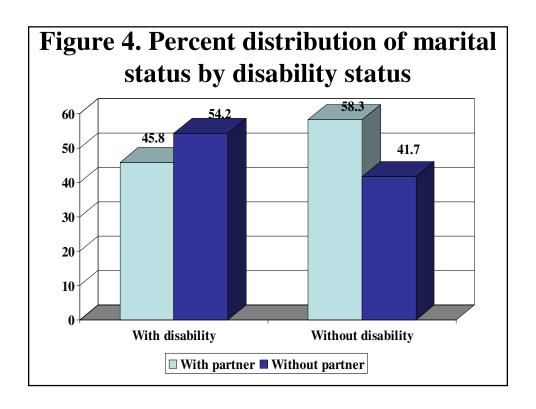
- 257 The analysis realized was descriptive.
 - **©** Crosstabulations
 - m Descriptive statistics
- The studied population is the 60 years and over persons living in households in Puerto Rico in 2007.
- \$2007 Puerto Rico Community Survey Sample was used.

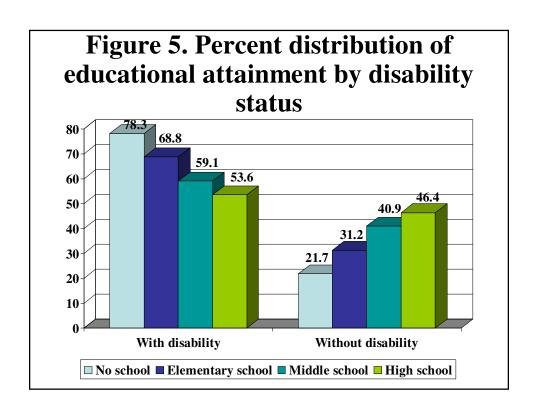


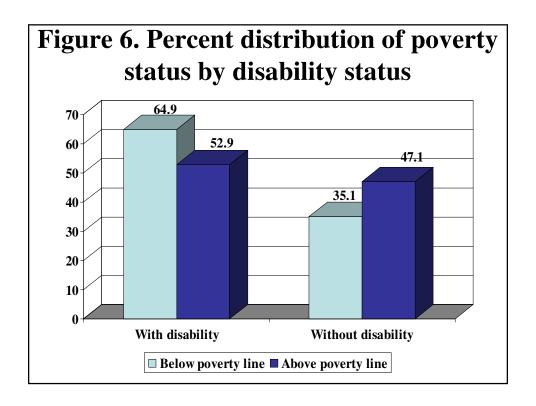


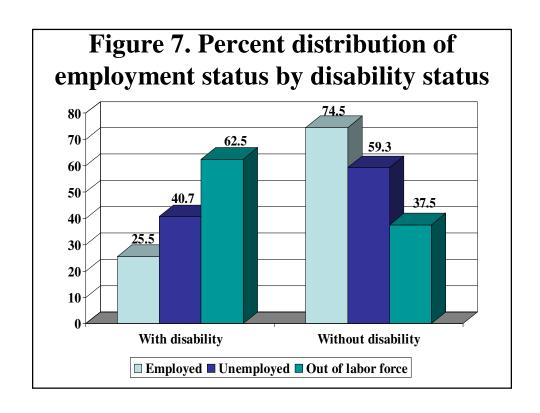


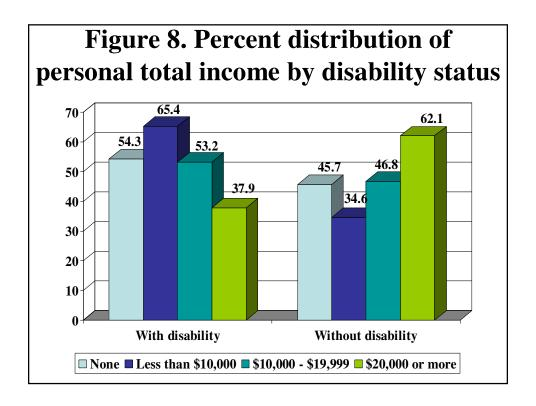




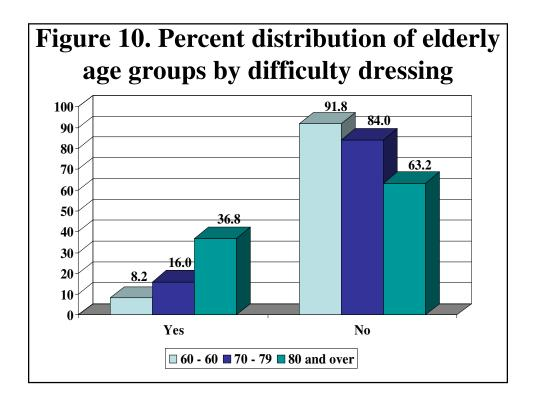


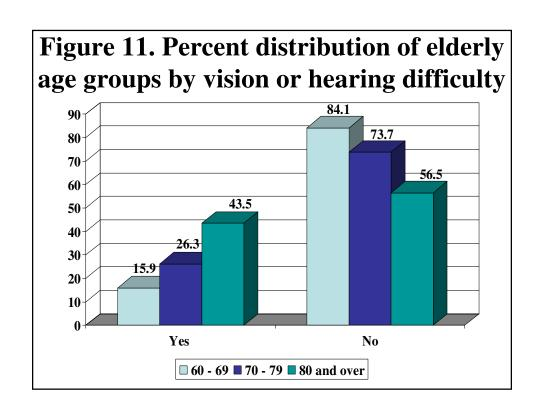


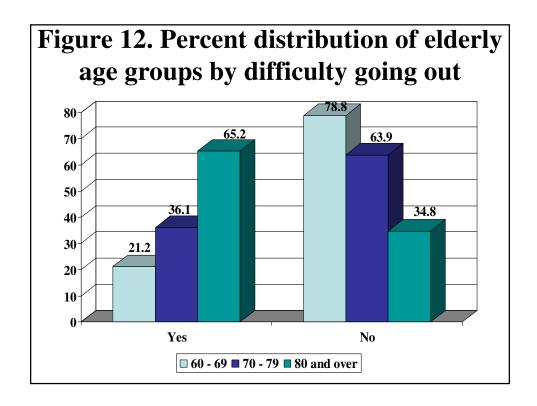


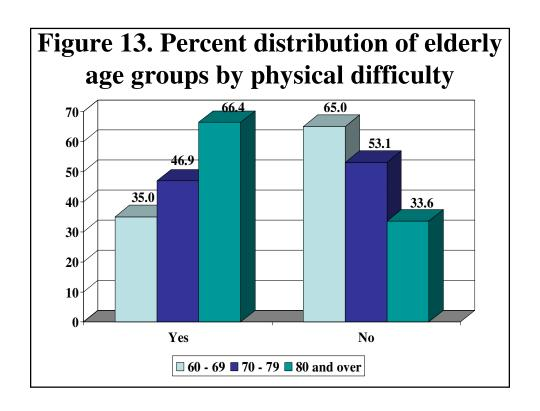


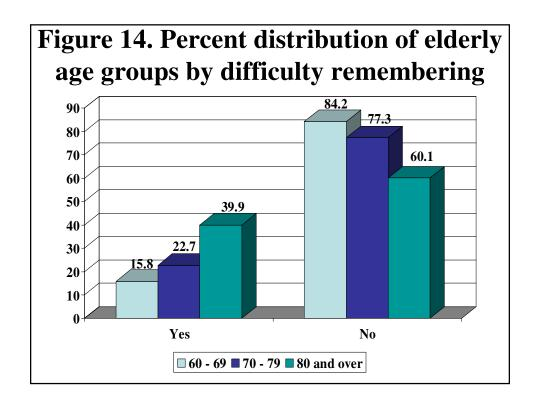
| | With disability | Without disability |
|------------------------|-----------------|--------------------|
| Social Security income | \$5,185.61 | \$5,083.94 |
| Personal total income | \$6,609.12 | \$8,541.01 |

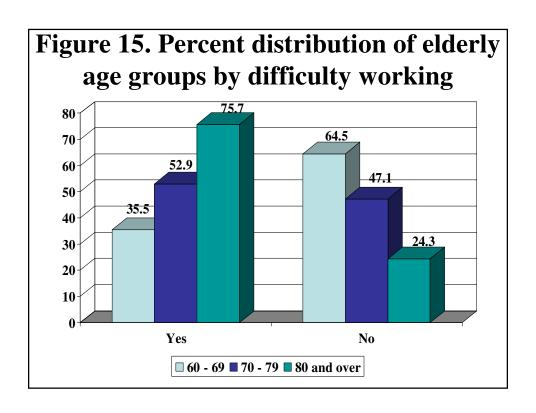












Conclusions

- With regard to demographic characteristics, disability in the elderly is related to being older and female.
- As for social characteristics, disability in the elders is related to not having a partner (divorced, widowed, separated, and never married) and lower education.

Conclusions (cont.)

- With regard to economic characteristics, disability in the elderly is related to living below the poverty level, being out of the labor force, and with lower income.
- For every type of disability (difficulty dressing, working, remembering, and going out and physical and vision or hearing difficulty), as the age increased, the percent of elderly who reported having disability increased.

Recommendations

- Further research to explore the relationship between disability status and health coverage.
- Dupdate the results with the recently available 2008 Puerto Rico Community Survey Sample.