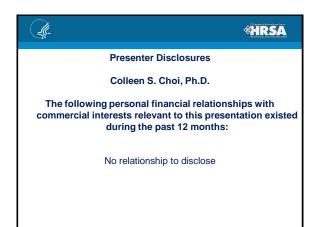
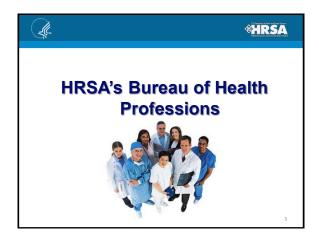


Jiaying Hua, Diane Erlandson, Sarah Monickam, Bill West

U.S. Department of Health and Human Services Health Resources and Services Administration Bureau of Health Professions/Division of Practitioner Data Banks





#### Bureau of Health Professions (BHPr) Mission

L.

Ļ

Ŀ

Increase the population's access to health care by providing national leadership in the development, distribution, and retention of a diverse, culturally competent health workforce that can adapt to the population's changing health care needs and provide the highest quality of care for all.



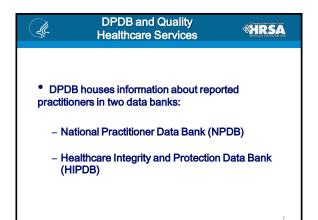
#### Division of Practitioner Data Banks (DPDB)


**\*HRSA** 

The Division of Practitioner Data Banks (DPDB), part of the Bureau of Health Professions, is committed to the development and operation of cost-effective and efficient systems that offer accurate, reliable, and timely information on practitioners, providers, and suppliers to credentialing, privileging, and government authorities.

#### Public Health and DPDB

- Instituting and maintaining healthy communities are directly linked to well-grounded public health infrastructure
- Well-grounded public health infrastructure is highly dependent on a competent health professions workforce (i.e., composed of healthcare practitioners)
- DPDB has a pivotal role in contributing to the quality of the health professions and promoting healthy communities
  - By providing information about adverse action and malpractice reports filed on healthcare practitioners
  - By helping identify healthcare practitioners charged with rendering poor quality services





## NPDB: Law and Regulations

• Established through Title IV of Public Law 99-660, the *Health Care Quality Improvement Act of 1986* (HCQIA), as amended


Ŀ

- Part A Promotion of Professional Review Activities
  - Established immunity provisions
  - Developed through case law, not Federal regulations
- Part B Reporting of Information – Established the NPDB

NPDB: Law and Regulations **HRSA** (Continued)

Ŀ

The law's intent is to restrict the ability of incompetent physicians, dentists, and other health care practitioners to move from State to State without disclosure of previous medical malpractice payment and adverse action history.



## Who Must Report to the NPDB?

• Malpractice insurers and self-insured organizations

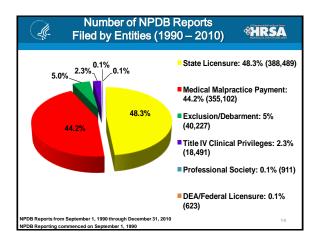
Ŀ

- State licensing boards for all health care practitioners and entities
- Hospitals, managed care organizations, other health care entities with formal professional Teview process \* Health care entity provides health care services and follows a formal professional review process to further quality health care.

12

Ļ	Who Must Report to the NPDB? (Continued)
	ofessional societies and memberships with formal fessional review process
	er review organizations Excludes Quality Improvement Organizations
-	vate accreditation organizations e.g., Joint Commission, URAC (formerly known as the Utilization Review Accreditation Commission), National Council for Quality Assurance (NCQA)
	ug Enforcement Administration and HHS Office of processing sector General

\* Based on Memorandum of Understanding with HHS



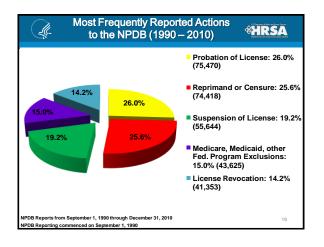
#### What is Reported to the NPDB?

1. Medical malpractice payments

Ŀ

- 2. Adverse clinical privilege actions taken in the course of professional review activity
- 3. State licensure actions taken against all health care practitioners and entities
- 4. Negative actions or findings by peer review organizations and private accreditation organizations
- 5. Medicare/Medicaid exclusions
- 6. Adverse actions taken by DEA that affect Controlled Drug Registrations of practitioners

15

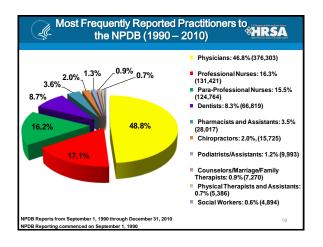




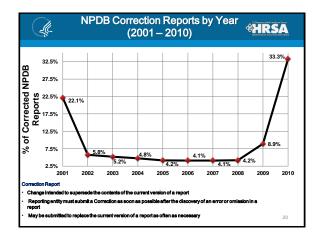
NPDB Reports By Practitioner	<b>*HRSA</b>
Physicians	376.303
Professional Nurses	131,421
Para-Professional Nurses	124,764
Dentist	66,819
Pharmacists and Assistants	28,017
Chiropractors	15,725
Podiatrists/Assistants	9,993
Counselors/Marriage/Family Therapist	7,270
Physical Therapists and Assistants	5.386
Social Workers	4,894
Psychologists/Assistants/Associates	4,836
Physician Assistants	4,244
Emergency Medical Technicians (EMT)	4,137
Respiratory Therapists/Technologist	3,987
Other Rehab/Restorative Service Practitioners	3,035
Other Technologists/Techs	2.513
Dental Assistants/Hygienists	2,424
Data from September 1, 1990 through December 31, 2010	17


NPDB Reports By Practitioner (Continued)	<b>*HRSA</b>	
Optometrists	2,386	
Occupational Therapists/Assistants	1,355	
Speech/Language Pathologists/Audiologists	1,011	
Assistant Devices Service Practitioners	869	
Complimentary Medicine Practitioners	671	
Organization	553	
Other Health Care Practitioners	496	
Unspecified or Unknown Individual*	407	
Dieticians/Nutritionists	143	
Medical Assistants	68	
Health Care Facility Administrators	65	
Other Health Care Occupation	46	
Non-Health Care Occupation	3	
Researcher, Clinical	2	
Total	803,843	
*Reporting entity did not identify occupation/field of State Licensure Code Data from September 1, 1990 through December 31, 2010 18		

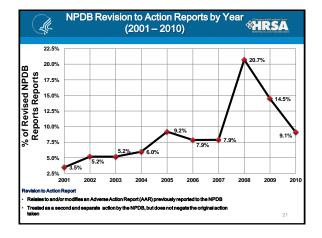





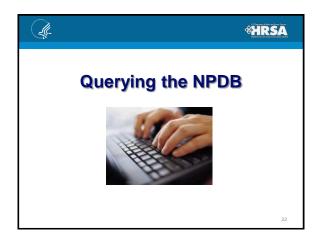












Who Must Query the NPDB?


 When physicians, dentists, and other health care practitioners apply for staff appointments (courtesy or otherwise) or for clinical

 Every 2 years on all physicians, dentists, and other health care practitioners who hold clinical privileges at the hospital.

• Hospitals Must Query by Law:

**\*HRSA** 

23



# Who May also Query the NPDB?

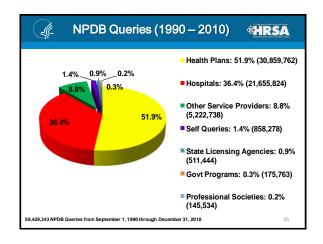
State Licensing Boards

privileges; and

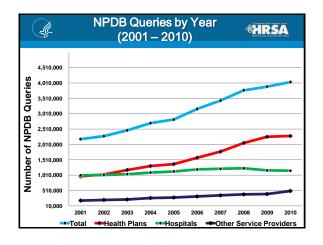
Ŀ

Ŀ

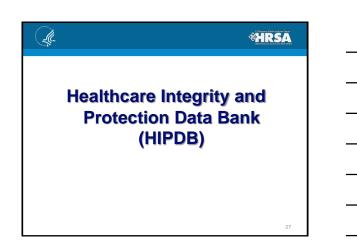
- Other health care entities with a formal peer review process
- Professional Societies with a formal peer review process
- Health Care Providers (self-query only)
- Researchers (non-identifying data only)
- Agencies in State and Health Care Programs
- Quality Improvement Organizations (QIOs)
- Law Enforcement Agencies

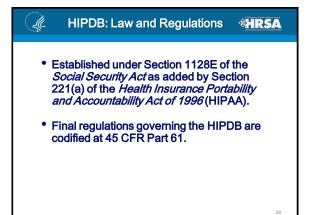









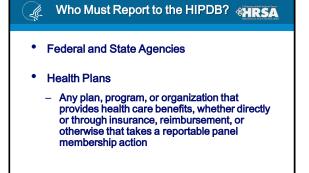


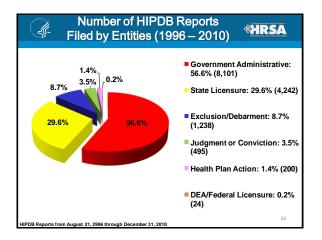


# HIPDB: Law and Regulations (Continued)

The law's intent is to deter fraud and abuse in the health care system, and to promote quality health care by collecting and disseminating final adverse actions taken against health care practitioners, providers, and suppliers.








# What is Reported to the HIPDB?

- Health care-related criminal convictions
- Health care-related civil judgments

Ŀ

- Exclusions from Federal or State health care programs
- Federal and State licensure and certification actions
- Other adjudicated actions or decisions

HIPDB Reports By Practitioner	*HRSA
Para-Professional Nurses	138,902
Professional Nurses	126,186
Physicians (MDs/DOs)	66,521
Pharmacists and Assistants	27,389
Dentists	18,357
Organization	14,300
Chiropractors	11,284
Non-Health Care Occupations	7,946
Counselors/Marriage/Family Therapists	7,389
Unspecified or Unknown Individuals*	5,843
Social Workers	4,933
Emergency Medical Technicians (EMT)	4,517
Physical Therapists and Assistants	4,428
Respiratory Therapists/Technologists	4,247
Psychologists/Assistants/Associates	3,927
Other Rehab/Restorative Svc. Practitioners	3,295
Podiatrists and Assistants	2,771
*Reporting entity did not identify occupation/field of State Licensure Code	
Data from August 21, 1996 through December 31, 2010	34



HIPDB Reports By Practitioner (Continued)	<b>HRSA</b>
Health Care Facility Administrators	2,668
Physicians Assistants	2,636
Other Health Care Occupations	2,542
Other Technologists	2,514
Dental Assistants/Hygienists	2,423
Optometrists	1,840
Occupational Therapists/Assistants	1,337
Other Health Care Practitioners	1,200
Speech/Language Pathologists/Audiologists	1,048
Assistive Devices Service Practitioners	931
Complementary Medicine Practitioners	765
Researchers	318
Dieticians/Nutritionists	145
Medical Assistants	102
Total	472,704
Data from August 21, 1996 through December 31, 2010	35



