

Decision Making and Intimate Partner Violence: Data from Married Couples in India

Archana More Sharma, PhD, MPH
American Public Health Association
October 31, 2012



BACKGROUND

Intimate Partner Violence (IPV)

 IPV refers to any behavior within an intimate relationship that causes physical, psychological or sexual harm to those in the relationship. (WHO, 1997)

Global estimates

WHO and population-based studies, 10-71%

Indian estimates

· High prevalence, 21-48%

(Garcia-Moreno, et al., 2006; Krug, et al., 2002, Heise, et al., 2002; Jejeebhoy & Cook, 1997; Koenig, et al., 2006; Silverman, et al., 2008)



BACKGROUND

Gender-based violence

• Violence against women is both a *cause* and a *consequence* of gender inequality.

Gender norms

- Traditional, cultural norms of ideal masculinity and femininity
- Transgression of normative behaviors
- · Frustration of not fulfilling ideals

(Barker, 2006; Connell, 1987; Desai, 2005; Krishnan, 2005; Verma, et al., 2006)



BACKGROUND

Gender inequality

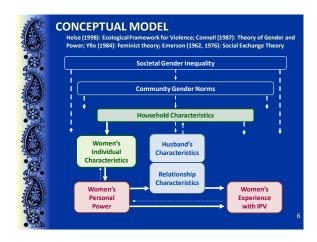
- Women's empowerment
 - Process by which those who are denied the ability to make strategic life choices gain access to and control of
 - · resources (i.e. income, education),
 - agency (i.e. decision making, freedom of movement), and
 - achievements (i.e. improved health, no longer being a victim of violence)

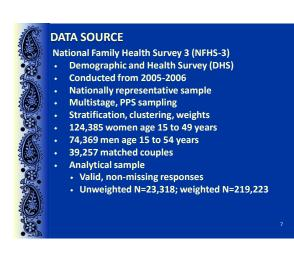
(Kabeer, 1999; Batliwala, 2007; Kishor & Gupta, 2004; Malhotra, et al., 2002; Jejeebhoy, 1998; Rao Gupta & Malhotra, 2006)

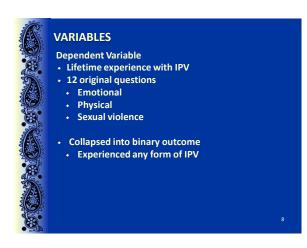



BACKGROUND

- Women's empowerment ----- IPV
 - Resources
 - Ability
 - Achievements
- Study includes
 - Attitudes towards gender norms
 - Men's perspectives
 - Couple dynamics

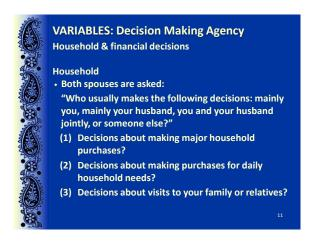


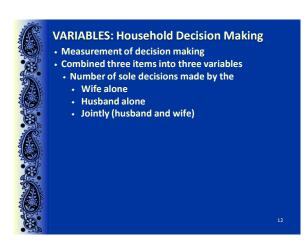


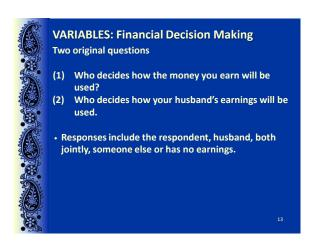




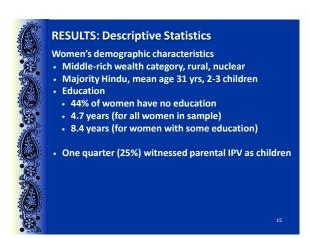












	d ideology	
Characteristics	Percent (%)	Weighted
Supports women ability		
to refuse marital sex	77.4	169,659
Do not justify IPV	44.2	96,854
Mobility (# places can go alone)		
0	41.1	90,116
1	9.0	19,777
2	14.6	32,009
3	35.3	77,321
Has cash earnings	28.3	61,964
Has a bank account	16.8	36,947
Has own spending money	47.3	103,664
Sole healthcare decision making	22.8	49,967


# -£ C-1- 1111	Danisiana Marda	Danas + (0/)	Mariahaad N
# of Sole HH	Decisions Made	Percent (%)	Weighted N
Wife	0	66.1	145,009
	1	24.6	53,810
	2	6.1	13,385
	3	3.2	7,020
Husband	10	54.8	118,783
	1	18.7	39,827
	2	13.2	29,010
	3	14.4	31,603
Jointly	0	36.5	80,006
	1	20.4	44,792
	2	18.2	39,953
	3	24.9	54,472

	RESULTS: Descriptive Statistics Women's Financial Decision Making Perceptions			
200	Financial Decisions For:	Percent (%)	Weighted N	
	Husband's Earnings	<u> </u>		
2008	Wife	5.4	11,729	
	Husband	23.1	50,662	
	Jointly	64.7	141,892	
450	Someone else	5.7	12,445	
- Sala	Husband has no earnings	1.1	2,495	
	Wife's Earnings:			
2000	Wife	5.8	12,597	
	Husband	4.5	9,902	
A CONTRACTOR	Jointly	17.3	38,000	
	Someone else	0.7	1,464	
E	Wife has no earnings	71.7	157,259	

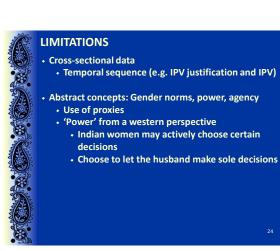
RESULTS: Personal Power Regression Coeff. Logistic Characteristics Regression Model 1 Models Freedom of movement -0.008 (0.018) * p<0.001 Has a bank account -0.585 (0.063)* Receives cash earnings 0.480 (0.301) Has personal money -0.070 (0.050) Makes health decisions 0.163 (0.058) Does not justify IPV -0.455 (0.045)* -0.213 (0.054)* Supports ability to refuse sex

RESULTS:	Personal Power Characteristics	Regression Coeff.	
		Model 1	
Logistic	Household decisions:		
Regression	Woman alone	0.192 (0.047)*	4
Models	Husband alone	0.109 (0.042)	
* p<0.001	Joint	0.115 (0.040)	
p 10.001	Decisions on his earnings:		
	Husband alone	Ref	
	Joint	-0.246 (0.060)*	k
	Wife alone	0.243 (0.098)	
	Else/None	0.051 (0.135)	
	Her earnings:		
	Husband alone	Ref.	
	Joint	0.046 (0.110)	
	Wife alone	0.180 (0.130)	
	Else/None	0.269 (0.318)	

	Model 1	Model 2	Model 3	Model 4
Characteristics	Personal Power	Household	Individual	Partner
Has a bank account Makes sole health	-0.585*	-0.287*	-0.185	-0.201
decisions	0.163	0.185	0.152	0.164
Does not justify IPV	-0.455*	-0.372*	-0.291*	-0.239*
Supports ability to refuse	•			
sex	-0.213*	-0.256*	-0.235*	-0.300*
Household decisions:				
Woman alone	0.192*	0.125	0.067	0.077
Decisions on his earnings	:			
Husband alone	Ref	Ref.		
Joint	-0.246*	-0.294*	-0.310*	-0.257*
Wife alone	0.243	-0.127	-0.192	-0.162
Someone else/none	0.051	-0.267	-0.251	-0.198







4



Public Health Implications...the Future

- Measurement
- Empowerment: the process and the outcome
- Decision making
 - Sole decision making
- Joint or having some say
- Level of participation
- · Individual items gendered domains
- Gender norms/attitudes in the context of IPV
 - Gender equitable men (GEM) Scale (Pulerwitz & Barker, 2007)
 - Sexual Relationship Power Scale (SRPS) (Pulerwitz, et al, 2000)

25



Public Health Implications...the Future

To address IPV and all gender-based violence

- Transform rigid gender roles and norms
- Promote interventions
 - Improve the position of women, especially women's access to resources
 - Encourage critical awareness of gender roles

Involve men

- Engage men and boys to address gender norms
- Gender equity not a 'zero-sum game'

(Pulerwitz, et al., 2012; Barker, 2006; Verma, et al., 2006)

26

