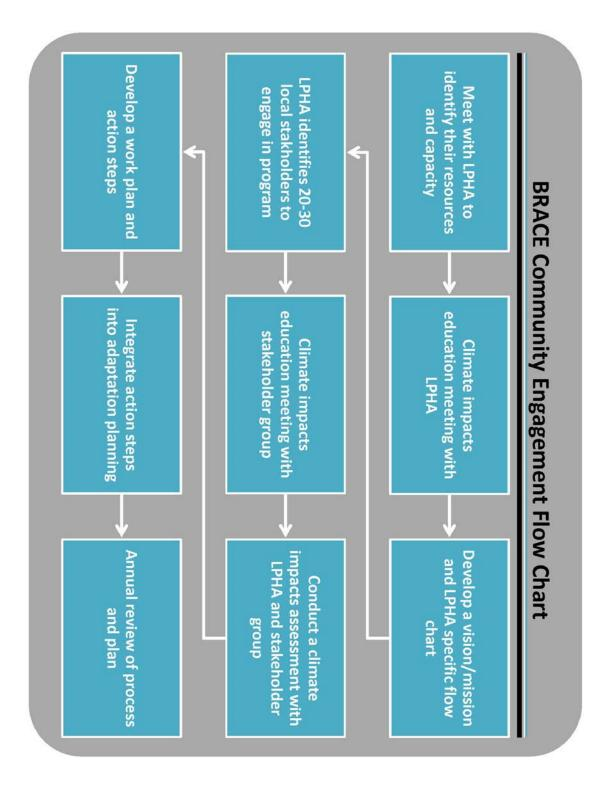
Wisconsin BRACE Program: Local Public Health Agency Pilot Projects

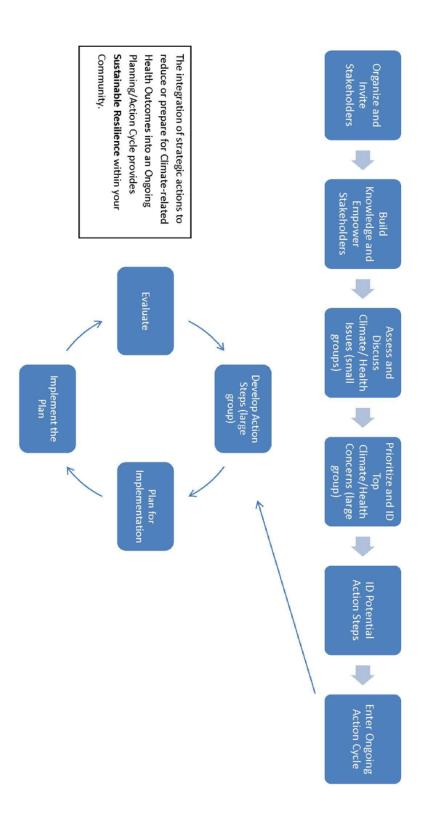


Support Documents:

- Community Engagement Process Flow Chart
- Key Stakeholder Meeting Process Flow Chart
- Stakeholder Key Points
- Simplified Health Impacts Flow Charts





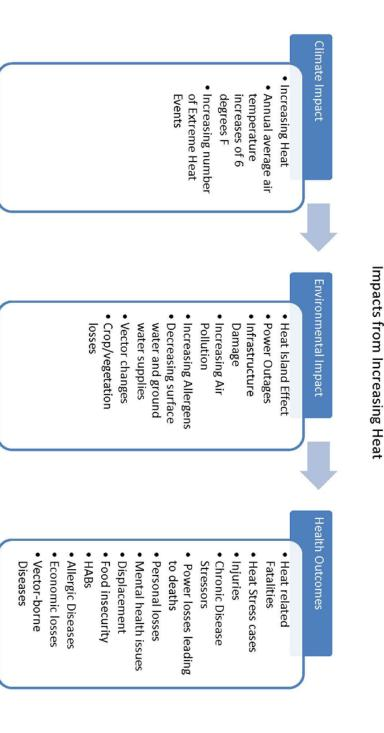


Stakeholder Community Engagement Process Key Points to Keep in Mind

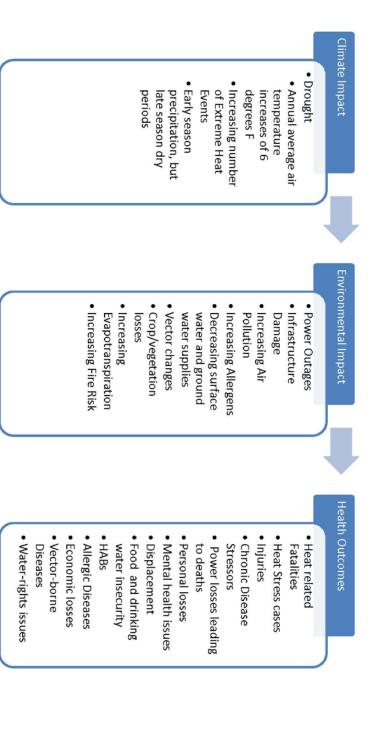


http://charityteambuildingevents.com

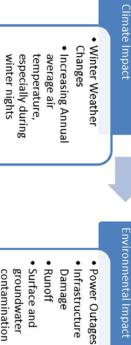
- 1. Public Health works at the community level.
- 2. Partnerships with key stakeholders are critical to achieve success.
- 3. Seek to engage partners/sectors that are not typically involved in Public Health or Emergency Planning.
- 4. Seek to merge with existing infrastructures, and expand those networks/linkages when possible.
- 5. Honest and open informational exchange provides knowledge and empowerment.
- 6. Actions must be tailored to individual communities.
- 7. Work to identify and build upon community assets.
- 8. Collaboration requires acceptance of alternatives.







Impacts from Winter Weather Changes



- Increasing precipitation during late winter and
- Precipitation may come as rain, sleet, ice,or wet snow. early spring
- Precipitation may

come during

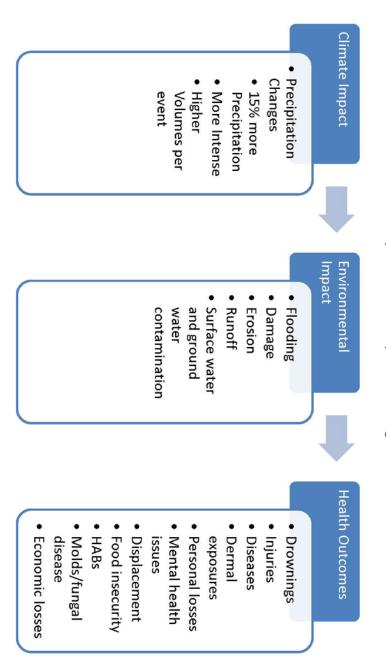
periods when

ground is frozen

- contamination
- Erosion
- Flooding
- Travel risks
- Shorter winter ice and snow seasons
- Increasing use of salt
- and de-icers

Health Outcomes

- Travel injuries and deaths
- Power outages Hypothermia cases
- leading to deaths
- Carbon monoxide poisonings
- Winter drownings
- Personal losses
- Mental health issues
- Displacement
- Food and drinking water insecurity
- Water-borne
- Diseases
- Economic losses



Impacts from Precipitation Changes